


# SSAB PRODUCTS FOR OFFSHORE AND MARINE INDUSTRIES





SSAB has a long history in the field of shipbuilding and marine applications. When the first floating oil platforms were built, SSAB was one of the main steel suppliers to this segment. SSAB then transformed the company to be a leader in high strength steel, a strategy that proved to become very successful. The now famous range of SSAB High Strength Steel focuses on the segments of heavy transport, mining, wear applications, lifting applications and automotive safety applications, making these products stronger, lighter and more durable.

# SSAB Offshore and Marine grades

SSAB merged with Ruukki in 2014, which allowed for a complete range of standardized shipping plate, all the way up to the latest developments of Strenx® performance steel grades with high yield strength, toughness, weldability and formability.

The Offshore and Marine "OM" versions of Strenx® performance steel deliver the consistency, tolerances and properties of the highest quality structural steels in combination with the classification and branch standards of the Offshore and Marine segment.

SSAB was one of the first steel manufacturers to develop advanced and ultra high strength steel grades. Over the years, we have fine-tuned them to give optimal performance when it comes to weldability, toughness, formability and crack resistance.

## WEIGHT REDUCTION OFFERS

SSAB has seen an increasing demand for its high strength steel in marine and offshore applications. The benefits of these steel grades are also appreciated by wind and wave power plants. SSAB's offerings towards the marine, offshore, and energy segments are very strong, since they are based on high quality, high strength steel and 30 years of experience in designing efficient products from these grades. Using Strenx® 700, for example, can provide weight reduction opportunities of 30%, allowing for many cost and performance advantages. When using top end grades of Strenx® performance steel with yield strengths of 960–1300 MPa in selected parts of the product, the weight reduction may exceed 50%.

#### Production efficiency offers

High strength steel can make it possible to reduce steel thickness and consequently weight. This makes way for production efficiency advantages. Bending can be used instead of welding, with a potential to reduce production costs by up to 30 %. Changing from 355 MPa steel to Strenx® 700 can reduce thickness by 30 %, reducing welding costs by 30–50 % due to fewer welding consumables and 50 % fewer welding passes. Cutting costs are also reduced by using thinner material. All in all, the total cost will be in your favor, even if the cost of high strength steel is higher.

#### Customized offers

SSAB is a flexible steel manufacturer with great opportunities to provide special steel solutions for your particular needs. It may be a special chemical analysis, extreme impact toughness in low

#### **WEIGHT REDUCTION OPPORTUNITIES**

50%
FOR STRUCTURES WITH

30%
FOR STRUCTURES WITH FATIGUE LOAD CASE

temperatures, customized tolerances and customized logistic solutions. For more information please contact your SSAB sales manager or segment manager.

#### Pre-processing offers

SSAB has a number of pre-processing centers around the world. Customers use the centers to get more processed parts and components, to improve their production efficiency or to handle peak loads in their own facilities.

In the shipping and offshore segment, SSAB provides the following pre-processing services:

- Cutting of thick plates
- Bending high strength steel plates
- Bending of long profiles (up to 21 m)
- Roll forming of profiles
- Sandwich panels, laser welded
- Roll bending of heavy plates

For more information please contact our SSAB sales manager or segment manager.

#### Design services and tech support

SSAB's Knowledge Service Center contributes over 30 years of expertise in outstanding design and technical support to customers needing to make their products more efficient and lighter.

#### Approvals and certifications

SSAB has most of the important approvals for delivering steel material to the markets where it is active. Among others: Bureau Veritas, Russian Maritime Register of Shipping, Korean Register, RINA, Lloyd's Register, Achilles JQS, ABS, FPAL, SAIPEM, Den Norske Veritas.



## DIMENSIONS

#### Dimensions available

The figures below are general values. For some grades there might be restrictions in dimensions in addition to the below stated figures. Plate that exceeds one of the following limit values of weight or dimensions may be supplied subject to special agreement. For exact information regarding a specific grade please contact your sales manager.

#### Delivered from Sweden and Finland

Weight:	11 tonnes
Thickness:	5–165 mm
Length:	2–15 (20*) m
Width:	1000-3350 mm

<sup>\*</sup> On special agreement.

#### Delivered from USA

Weight:	33.6 tonnes
Thickness:	4.8-50.8 mm
Length:	6-25.9 m
Width:	1524-3048 mm

#### Minimum quantities per item

The minimum quantity per item of plate rolled to order is:

. 1 / 1	I
Thickness [mm]	Min quantity weight [metric tonnes]
5.0-59.9	2,5
60-99.9	3,5
100-119.9	4
120-	5

Smaller quantities can be supplied after agreement.

## SERVICE AND SUPPORT

#### SSAB offers extensive service and support

SSAB has a long tradition of helping customers to develop their steel products and processes with its unique knowledge. Unlike other steel mills, SSAB offers two different services, Tech Support and the Knowledge Service Center, which provide technical and


innovation support as well as technical training, handbooks and tools. SSAB offers advanced logistic solutions, including stock services world-wide, mill-direct deliveries, processing and logistics management solutions.

# STRENX® PERFORMANCE STEEL OFFERING FOR OFFSHORE AND MARINE APPLICATIONS

	Yield Strength [MPa]	Thickness interval [mm]	Impact toughness L = Longitudal T =Transversal [J/ DegC]	Elongation [A80 %]	Welding properties [CET max / CEV max	]1	Standards Classification Conformity
Strenx 620 OME	620	4.8-1303	69J [-40] L 69J [-40] T	15	-30mm (30)-100 mm (100)-130 mm	0,38/0,57 0,39/0,58 0,41/0,67	DNV-GL VL E620 <sup>2</sup>
Strenx 700E	700 650 650	4–53 (53)–100 (100)–160	69J [-40] T	14	-5mm (5)-30 mm (30)-60 mm (60)-100 mm (100)-130 mm (130)-160 mm	0,34/0,48 0,32/0,49 0,36/0,52 0,39/0,58 0,41/0,67 0,43/0,73	
Strenx 700 OME	690	4,8 – 130	69J [-40] L 69J [-40] T	14	-30mm (30)-100 mm (100)-130 mm	0,38/0,57 0,39/0,58 0,41/0,67	DNV-GL VL E690 <sup>2</sup>
Strenx 700F	700 650 650	4-53 (53)-100 (100)-130	27J [-60] T	14	-30 mm (30)-100 mm (100)-130 mm	0,38/0,57 0,39/0,58 0,41/0,67	EN 10025-6 S 690 QL1
Strenx 900E	900 830	4-53 (53)-100	27J [-40] T	12	4–80 mm (80)–100 mm	0,39/0,58 0,41/0,63	
Strenx 900F	900 830	4–53 (53)–80	27J [-60] T	12	4-80 mm (80)-100 mm	-,	EN 10025-6 S 890 QL1
Strenx 960E	960 850	4-53 (53)-100	40J [-40] T	12 10	4–(35) mm 35–100 mm	0,38/0,58 0,41/0,67	EN 10025-6 S 960 QL
Strenx 1100E	1100	4–(5) (5)–40.0	27J [-40] T	8 10	- (5) mm 5-(8) mm 8-(15) mm 15-(40)	0,37/0,57 0,38/0,58 0,39/0,62 0,42/0,73	
Strenx 1100F	1100	4–(5) (5)–40.0	27J [-60] T	8 10	5-(8) mm 8-(15) mm 15-(40) mm	0,40/0,70 0,40/0,70 0,42/0,73	
Strenx 1300E	1300	4–10	27J [-40] T	8	4-10 mm	0,43/0,67	
Strenx 1300F	1300		27J [-60] T	8	4–10 mm	0,43/0,67	

<sup>1)</sup> CET = C + (Mn+Mo)/10 + (Cr + Cu)/20 + (Ni)/40 CEV = C + Mn/6 + (Cr + Mo + V)/5 + (Ni + Cu)/152) Max thickness 80 mm for DNV-GL and LR

	Yield Strength [MPa]	Thickness interval [mm]	Impact toughness L = Longitudal T =Transversal [J/ DegC]	Elongation [A80 %]	Standards Classification Conformity
SSAB Domex 355ML	355	6-63 [TM]	27J [-40] T	28	EN 10025/4
SSAB Domex 420ML	420	7-63 [TM]	27J [-40] T	19	EN 10025/4
SSAB Domex 460ML	460	8-70 [TM]	27J [-40] T	17	EN 10025/4
SSAB Domex 500ML	500	8-60 [TM]	27J [-40] T	16	EN 10025/4



# TYPICAL STRENX® PERFORMANCE STEEL APPLICATIONS

- ► Jack-up-legs and pylons
- Marine & Offshore cranes
- Safety boat davits
- Winches and deck equipment
- Dredging
- ► Ramps, decks and cargo hatches
- Gears and racks













# SSAB OFFSHORE AND MARINE PLATE MEETING ABS, DNV-GL AND LR STANDARDS

Main Group Class			ABS American Bureau of shipping		DNV-GL Det Norske Veritas Germ. Lloyds		Lloyds Register Thickness	
	Yield Strength [MPa]	Grade	Interval, mm [Steel Type]	Grade	Interval [Steel Type]	Grade	Interval [Steel Type]	
Normal strength steels	gth	AB A	3–10 [Strip] 4,8–50 [HR] >50–150 [N]	NV A	3-15 [Strip] 4,7-40 [HR] 40-150 [N]	LR A	3–15 [Strip] 4,7–40 [HR] 40–150 [N]	
		AB B	4,8-50 [HR] 4,8-50 [HR] >16-150 [N]	NV B	3–15 [Strip] 4,7–16 [HR] >16 –150 [N]	LR B	4,8-16 [HR] >16-150 [N]	
		AB D	4,8-19 [HR]	NV D	4,8-150 [N]	LR D	4,8-150 [N]	
		AB E	4,8-150 [N]	NV E		LR E		
High strength steels	315	AH 32 DH 32 EH 32	4,8-150 [N]	NV A32 NV D32 NV E32	5–150 [N] 8–65 [TM]	AH 32 DH 32 EH 32	4,8-150 [N]	
	355	AH 36	5,9-15[Strip] 4,8-150 [N] 4,8-65 [TM]	NVA 36	2–12[Strip] 4,8–150 [N] 8–65 [TM]	AH 36	2-13 [Strip] 4,8-150 [N] 8-65 [TM]	
		DH 36	4,8-150 [N] 4,8-65 [TM]	NVD 36	2–15[Strip] 4,8–150 [N] 8–65 [TM]	DH36	4–8 [Strip] 4,8–150 [N] 8–65 [TM]	
		EH 36	4,8-150 [N] 4,8-65 [TM] 51-75 [QT]	NVE 36	4–8 [Strip] 4,8–150 [N] 8–65 [TM]	EH 36	5–150 [N] 8–65 [TM]	
				NV F36	20-65 [TM]	AH 40	8-50 [TM]	
	390	DH 40	4,8-65 [TM] 6-40 (N)	NVA 40	4–13[Strip] 8–50 [TM] 6–40 (N)	DH 40	8–50 [TM] 6–40 [N]	
				NVD 40	8-50 [TM] 6-40 (N)			
		EH 40	4,8-35 [TM] 38-60 [QT]	NVE 40	8-50 [TM] 6-40 [N]	EH 40	8-50 [TM] 6-40 [N]	
	420	DQ 43	8-65 [TM]	NVD 420	8-60 [TM]	DH 42	8–70 [QT] 20–50 [TM]	
		EQ 43	8-65 [TM]	NVE 420	8-60 [TM]	EH 42	8–70 [QT] 20–50 [TwM]	
				NVF 420		FH 42	8-70 [QT]	
Extra high strength steels	460	DQ 47 EQ 47	8-65 [TM]	NVD 460 NVE 460 NVF 460	12 – 60 [TM]	DH 46 EH 46 FH 46	8-80 [QT]	
	500	DQ 51	8-40 [TM]	NVA 500	10 – 40 [TM]	DH 50	8-80 [QT	
		EQ 51	8-40 [TM]	NVD 500 NVE 500	9 – 40 [TM] 4 – 80 [QT]	EH 50 FH 50	10 – 40 [TM] 4 – 80 [QT]	
	550	DQ 56 EQ 56	Under dev	NVD 550 NVE 550	4-80 [QT]	DH 55 EH 55 FH 55	4-80 [QT]	
	620	DQ 63 EQ 63	6,35-38.1 [QT]	NVD 620 NVE 620	4-80 [QT]	DH 62* EH 62* FH 62*	8-80 [QT]	
	690	DQ 70	4 - 130 [QT]	NV D690	4 - 80 [QT]	DH 69*	4-80 [QT]	
		EQ 70	4 - 130 [QT]	NV E690 VL E690	4 - 80 [QT]	EH 69* FH 69*	4-80 [QT]	

# SSAB OFFSHORE AND MARINE PLATE MEETING RMRS, BV AND RINA STANDARDS

Main Group Class		RMRS Russian of Shipping	Maritime Register	BV Bureau Ver	itas	RINA	
	Yield Strength [MPa]	Grade	Thickness Interval, mm [Steel Type]	Grade	Thickness Interval [Steel Type]	Grade	Thickness Interval [Steel Type]
Normal strength steels	235	PC A	4,8-40 [HR] >40-100 [N]	BV A	3–12 [Strip] 4,7–40 [HR] >40–150 [N]		3–10 [Strip] 5–50 [HR] >50–150 [N]
		PC B	5-40 [HR] >40-100 [N]	BV B	5–16 [HR] >16–150 [N]		5-16 [HR] >16-150 [N
		PC D PC E	5-100 [N]	BV D BV E	5-150 [N]	RINA D RINA E	5-150 [N]
High strength steels	315	PC A32 PC D32 PC E32	5–100 [N] 8–50 [TM]		5–150 [N] 8–60 [TM]	RINA AH32	5-150 [N]
	355	PCA 36 PC D36 PC E36	2–13 [Strip] 5–100 [N] 8–65 [TM]			RINA AH 36 RINA DH 36 RINA EH 36	4.7–150 [N]
		PC D36 PC E36	5–100 [N] 8–65 [TM]	BV DH36	4–8 [Strip] 5–150 [N] 8–65 [TM]		
		PCF 36	25-60 [TM]	BVE 36	4–8 [Strip] 5–150 [N] 8–65 [TM]		
	390	PC A40 PC D40 PC E40	5-60 [N]				
	420	PCD 420 PCE 420	5-60 [TM]	BV D420 BVE 420	5-60 [TM])		
Extra high strength	460	PCD 460 PCE 460	5-70 [TM]	BVD 460 BVE 460	5-70 [TM]		
steels	500	PCD 500 PCE 500	5-40 [TM]	BVD 500 BVE 500	5-40 [TM]		

HR: Hot rolled steel

\* With a few exceptions, contact for more details.

N: Normalized steel

QT: Quenched and tempered steel


TM: Thermo mechanical rolled steel

### SSAB OFFSHORE AND MARINE PLATE MEETING API OFFSHORE, ASTM AND EN10225 STANDARDS

API		ASTM		EN 10225	
Grade	Thickness Interval [Steel Type]	Grade	Thickness Interval, mm [Steel Type]	Grade	EN 10225 Thickness Interval [Steel Type]
2H GR 50	6,35-50,8 [TM] 50,8-76,2 [TM]**	A633 Gr E	9.5-50,1[N]	S355G3+N	8-70 [N]
2W GR 50	4,8-65 [TM]	A656 G80	4.8-19.1[TM]	S355G7+M	8-40 [TM]
2MT-1	4,8-50,8 [TM]	A514 GR B	4.8-31.8 [QT]	S355G8+M	8-40 [TM]
		A514 GR E	4.8-80 [QT] 81-130 [QT]**	S355G9+N	8-70 [N]
		A514 GR F	4.8-65 [QT]	S355G9+M*	8-65 [TM]
		A514 GR H	4.8-50.4 [QT]	S355G10+N	8-70 [N]
		A514 GR P	4.8-80 [QT] 81-130 [QT]**	S355G10+M*	8-65 [TM]
		A514 GR Q	4.8-80 [QT] 81-130 [QT]**	S420G1+M*	8–65 [TM]
		A514 GR S	4.8-80 [QT] 81-130 [QT]**	S420G2+M*	8-65 [TM]
				S460G1+M*	8-63 [TM]
				S460G2+M*	8-63 [TM]
				S500G2+M*	5-40 [TM]
				S500G2+Q*	8-100 [QT]

<sup>\*</sup> meets also NORSOK requirements

QT: Quenched and tempered steel TM: Thermo mechanical rolled steel



#### API supplementary requirements available from SSAB

- S1 UT A578, Level A.
- S2 CVN @ -76 F (-60C)\*.
- S3 Per plate testing, two Tension Tests per plate.
- S4 Z-testing, 30% RA.
- S5 0.006% max S.
- S7 0.009% max N.
- S8 Strain age CVN\*.
- \* Not available from all mills, for detailed info contact a SSAB sales representative.
- S9 SPWHT\*.
- S10 Hardness tests.
- S11 API RP 2Z Preproduction Qualification (incl. CTOD)\*.
- S12 NDTT E208\*.
- S13 surface quality (shot blasted).
- S14 1/2ASTM A6 thickness tolerance.
- S15 MPS.

#### EN 10225 Options available from SSAB

- Option 1: Tolerances other than those specified in EN10029
- Option 2: Details of manufacturing procedures for steels of groups 2 and 3 (MPS).
- Option 3 and 4: not valid, Continuous casting process in use, thicknesses up to 100 mm available.
- Option 5: Normalizing rolling shall replace furnace normalizing.
- Option 6: Information about the cast and product analysis ranges at the time of enquiry and order.
- Option 7: Restricted cast and product analysis range.
- Option 8: Product analysis shall be carried out (steel group 1).
- Option 9: Maximum pcm (based on product analysis) shall be reported rather than CeV,
- Option 10: For plate thicknesses over 40 mm in steels in groups 2 and 3 the material shall be tested in PWHT condition\*.
- Option 11: The purchaser shall specify a post weld heat treatment temperature other than  $580 + -20 \deg C$ . In this case the properties to be obtained shall be agreed\*.
- Option 12: Strain ageing testing shall be carried out for plates over 12,5 mm thickness in steels of group 2 and 3\*.

- Option 13: Through-thickness testing acc. to EN 10164 (Z35) shall be carried out in final heat treatment condition, for plate thicknesses 25mm upwards.
- Option 14: not required for plates.
- Option 15: Wide plate data or CTOD tests; only for plate thicknesses over 100mm.
- Option 16: Plate cold forming procedures for steels of groups 2 and 3 are required.
- Option 17: Plate hot forming procedures for steels of groups 2 and 3 are required.
- Option 18: Weldability tests shall be performed for steels of groups 2 and 3.
- Option 19: Ultrasonic testing acc.to EN 10160 for steel plates of group 1.
- Option 20: Other surface conditions in accordance with EN 10163-3 shall be agreed.
- Options 21-27: Required for sections/hollow sections.
- Option 28: For thicknesses greater than 12,7mm the information shall be die stamped on the product.

HR: Hot rolled steel \*\* need special approval N: Normalized steel

<sup>\*</sup> The requirements to be agreed. For detailed info contact a SSAB sales representative.





# HARDOX® WEAR PLATE FOR OFFSHORE AND MARINE APPLICATIONS

	Hardness [HBW] min-mo	1X	Thickness interval [mm]	Impact toughness Transverce [J/ DegC]	Welding properties [CEV max / typical]	
Hardox 400	370-430 mm		4–130	45J [-40]	-8mm (8)-20 mm (20)-32 mm (32)-45 mm (45)-51 mm (51)-80 mm (80)-130 mm	0,41/ 0,46/ 0,52/ 0,60/ 0,59/ 0,67/ 0,76/
Hardox 450	80,1–100 mm 4	125–475 110–475 1390–475	0,7–130	27J [-20]	-(5)mm 5-(10) mm 10-(20) mm 20-(40) mm 40-(80) mm 80-130 mm	0,48/0,39 0,49/0,45 0,52/0,48 0,60/0,56 0,74/0,61 0,67/0,64
Hardox 500		170–530 150–540	4-80	27] [-0]	-(5)mm 5-(10) mm 10-(20) mm 20-(40) mm 40-(80) mm	0,49/ 0,52/ 0,64/ 0,66/ 0,75/

#### Typical applications where Hardox® wear plate are used



- ► Cargo boxes for Barges and Bulk Cargo Vessels
- Dredging buckets
- Dredging tubes and nozzles



- Sliding plates in Jack-up rigs
- ► Wear plates for deck equipment
- ► Trawl-doors and fishing equipment

# TOOLOX® ENGINEERING AND TOOL STEEL FOR OFFSHORE AND MARINE APPLICATIONS


Toolox® is a pre-hardened engineering and tool steel with a nominal hardness of 300 HBW/33 HRC or 450 HBW/45 HRC. Despite its high hardness, Toolox® combines very good machinability with dimensional stability during machining.

In applications where further increased surface hardness is required to counteract wear, Toolox $^{\circ}$  can be nitrided/PVD-coated. Surface engineering can be carried out as long as the deposition temperature is kept below 590 $^{\circ}$ C.

- Dimensional stability.
- Normally machining can be done on only one (1) set-up.
- Faster time to market.

	Hardness [HBW/HRC] Nominal [min—max]	Thickness interval [mm]	Impact toughness Transverce [J/ DegC]
Toolox 33	300/33 [275–300]	Plate 5–130 Bars 21–141	35J [20]
Toolox 44	450/45 [410–475]	Plate 5–130 Bars 21–141	18J [20]

#### Typical applications where Toolox® engineering and tool steel has been used





▶ Gears

▶ Bolts

# QUALITY MANAGEMENT SYSTEM

Unless otherwise agreed, delivery and inspection are subject to the technical provisions of EN 10021.

Quality management system in accordance with EN ISO 9001:2008.

The quality management system at SSAB is based on EN ISO 9001:2008 and is described in our "Operational Manual for Quality and Environment". The system is certified by an accredited inspection body, and it is also certified in accordance with AQAP 2110:3.

#### CE markina

SSAB conforms to the requirements for CE marking according to the provisions of the EU Construction Products Regulation (No. 305/2011).

The approval, which has been issued by TÜV-NORD, applies to products made to EN 10025-1, -2, -3, -4 and -6. The approval covers also Strenx® 700, Strenx® 900 and Strenx® 960 and Optim 700 QL.







# DISTRIBUTION OF INSPECTION DOCUMENTS

SSAB has developed a certificate system that electronically produces, distributes and records all types of inspection documents. Each document covers one plate. The documents are delivered in the form of PDF files or, in exceptional cases, by mail. Type 3.2 inspection reports are also delivered electronically. Subject to special agreement, the purchaser himself can download his documents. The certificate system offers excellent opportunities for simple and rational handling of inspection documents.

#### Inspection documents

Unless otherwise agreed, certificates are issued in English in accordance with SS-EN 10204:2004.

The certificates include the particulars specified in the material standard, which usually includes:

- name of manufacturer
- clear reference to the purchase agreement and delivery batch
- material designation in accordance with the purchase agreement
- description of article
- · nominal dimensions
- quantity
- results of inspection (although not type 2.1 certificate below)
- · date of issue.

# The following types of inspection documents are applicable:

#### Declaration of compliance with the order 2.1

The manufacturer certifies that the products supplied conform to the requirements of the order, without specifying test results. The certificate may consist of the dispatch specification.

#### Test report 2.2

Document in which the manufacturer certifies that the products supplied are in compliance with the requirements of the order and in which he supplies test results based on non-specific inspection and testing.

#### The following types are available:

#### Inspection certificate 3.1

The inspection certificate declares that the products delivered conform to the requirements of the purchase agreement.

The results of testing are shown on the products that will be delivered or on inspection batches comprising part of the products delivered.

The document is validated by an inspection representative who is authorized by the manufacturer and who is independent of the production department.

#### Inspection certificate 3.2

The inspection certificate declares that the products delivered conform to the requirements of the purchase agreement.

The results of testing are shown on the products that will be delivered or on inspection batches comprising part of the products delivered.

Document issued both by the inspection representative authorized by the manufacturer and either by an inspection representative authorized by the customer or by an inspector appointed in accordance with official regulations.

## WELCOME TO THE WORKSHOP

Pushing the limits of the steel and design solutions requires high steel consistency and precision in order to secure the performance and safety of the product.

Through constant process improvements, Strenx® performance steel is delivered with a unique set of guarantees for thickness, flatness and bending properties. Strenx® guarantees are your safeguard for trouble-free production, day after day, year after year. And the material can be processed by the same kind of machinery and technology used for conventional steel.

SSAB is the world's most experienced producer of high-end quenched and tempered steels. Strenx® performance steel's extreme cleanness, lean alloy solution and high-quality manufacturing processes have great impact on toughness, fatigue strength and performance in sub-zero conditions.

Since Strenx® is stronger, it can be used in thinner dimensions to make lighter structures. It improves the final product, and it brings benefits along the way. Thinner material usually means less welding and faster production. Everyday handling in the workshop becomes easier, and there is less steel to take up storage space.

When new design and innovative solutions require new and smarter production methods, you can always turn to SSAB Tech Support for guidance and recommendations. SSAB is happy to provide you with expert advice on materials and processing when you are developing new and improved applications.

#### Strenx® guarantees

Strenx® guarantees cover thickness tolerances, flatness tolerances and bending properties.

#### Thickness guarantee

The thickness tolerances are more narrow than those specified in the relevant EN standards for each product group.

#### Flatness guarantee

Strenx® performance steel has five classes of flatness tolerances, depending on the type of product and material strength. All classes conform to or are more stringent than specified in EN 10 029. Class A and B also conform to or are stricter than specified in EN 10 051.

#### Bending guarantee

The bending guarantee depends on the yield strength of the steel grade, and always conforms to or is more stringent than the requirements in the relevant EN standard for each product.

You can find detailed information about the Strenx® guarantees in the separate Strenx® guarantees brochure.



Strenx® guarantees brochure

#### Length and width tolerances


Nominal length [mm]	Tolerances [mr	n]
	Max.	Min.
-(4 000)	+20	0
4 000-(6 000)	+30	0
6 000-(8 000)	+40	0
8 000-(10 000)	+50	0
10 000-(15 000)	+75	0
15 000-18 000	+100	0

Nominal thickness	Width Tolerances [mm]		
[mm]	Max.	Min.	
-(40)	+2	0	
40-(150)	+2	0	
150-	+3	0	

For plate thickness up to and including 20 mm, plasma cutting enables us to offer closer tolerances on length and width than those tabulated above. SSAB can also offer plates delivered with mill edges and tolerances on length either according to EN 10029 or according to SSAB Extra Wide.







### **TESTING**

Unless otherwise agreed, inspection and testing is carried out and the results are reported as specified in the relevant material standard or in our data sheets. When placing the order, always specify whether the material is to be subjected to special inspection, the scope of such inspection, and also the type of inspection document required.

#### Mechanical testing

Tensile testing in accordance with ISO 6892. Impact testing in accordance with ISO 148. Tensile testing in the thickness direction in accordance with EN 10164.

#### Ultrasonic testing

Ultrasonic testing is used for indicating cracks, inclusions, porosity and similar discontinuities.

SSAB plate normally fulfill class E1, S1 in accordance with EN  $10160 \cdot 1999$ 

Ultrasonic testing is carried out and reported on the test certificates if ordered, in accordance with EN 10 160, SEL 072, ASTM 435, ASTM 578 or other agreed standard. For plate thicknesses in excess of 100 mm and requirements stricter than those corresponding to E0S0, testing for test certificate is carried out only after special agreement.

#### Z-Testing

Almost all of the steels can be supplied with guaranteed properties in the through thickness direction, Z-plate according to EN 10164. For pressure vessel steel and offshore/shipping steel, unless otherwise agreed, the maximum thickness is 150 mm. For structural steel with a yield strength up to 400 MPa the thickness limits are as follows; Z15 up to 100 mm, Z25 up to 90 mm and Z35 up to 80 mm. Z-Plate in higher thicknesses than here mentioned can be approved depending on grade and dimension.

#### Surface Testing 1)

As per EN 10160	Distance between parallel scanning lines [mm]	Min. defect area to register [mm²]	Max. permissible defect area [mm²]	Max. number of defects [defects/m²]
-	100	1 000	10 000	1
SO	100	1 000	5 000	20
S1	100	100	1 000	15
S2	50	50	100	10
<b>S</b> 3	50	20	50	10

#### Edge Zone Testing 1)

As per EN 10160	Edge zone width <sup>2)</sup> [mm]	Min. defect length to register [mm]	Max. permissible defect length [mm]	Max. permissible defect area [mm²]	Max. number of defects/m length
EO	50-100	50	100	2 000	6
E0	50-100	25	50	1 000	5
E1	50-100	20	40	500	4
E2	50-100	15	30	100	3
E3	50-100	10	20	50	2

<sup>1)</sup> Testing can be ordered and carried out either as total testing, e.g.  $E_{\nu}$ ,  $S_1$  or  $E_{\nu}$ ,  $S_2$ , or as edge or surface testing individually, e.g.  $E_1$  or  $S_1$ .

## **MARKING**

All plate is clearly marked on delivery. The steel grade and the plate identity are stamped, unless the relevant standard specifies no stamping or after special agreement. If stamping is not carried out for any reason, stamping is replaced by marking with white paint or with a dark ink jet.

# The plate identity is specified by two digit groups

The plates are marked with unique numbers of heat and plate enabling full traceability.

If required or if so decided by SSAB, the location of the stamped marking can be shown by two white-paint dots.

Stamping is always carried out at right angles to the direction of rolling. Marking with paint may be carried out in the direction of rolling. On plate that is not stamped, the direction of rolling is therefore shown by a painted arrow. A painted arrow can also be shown on stamped plates.

The customer's mark, plate dimensions of length, width and thickness, and the serial number of the plate, the batch number, and the in-house pile number are painted on the plate as required by means of white paint or with a dark ink jet.

Stamping and marking with paint are carried out by machine or manually. When done by machine, all marking with paint is carried out by dot-matrix printing and stamping is carried out by means of rounded stamps.

#### Brand marking

In order to eliminate the risk of material mix-ups at the destination, our plate is marked as follows, unless otherwise agreed: Painted plate is normally marked in a number of rows over the whole of the plate surface. Unless otherwise agreed, a simplified steel grade designation and SSAB are painted. The plate identity number can also be marked in rows over the plate surface.

Note that the complete steel grade designation in accordance with the standard/data sheet or specification is stamped or is included in the paint marking.



<sup>2)</sup> The width of the edge zone on edge scanning varies with the plate thickness.

## ANTI CORROSION PAINTING

Unprotected steel plate will corrode. SSAB can therefore provide the plate with effective anti-corrosion treatment known as shop primer. This protects the plate while it is in transit.

We provide low-zinc silicate primer with 6 month corrosion guarantee. The primer types SSAB use have been tested by various institutes

to ensure good working conditions for the end user. If good ventilation is provided, the hygienic limit values will not be exceeded in conjunction with welding, cutting or grinding.

Regardless of the anti-corrosion treatment specified, the appearance and cleanliness of the steel surface before treatment are decisive to the effectiveness of the anti-corrosion treatment. SSAB shot-blast the plate which is then immediately anti-corrosion painted. The primers used are of low-zinc silicate type.

The plate SSAB keeps in stock is painted with low-zinc silicate primer, since this:

- provides a good substrate for the next coat of paint
- needs not be removed before normal welding.

Before selecting the final paint system, we recommend that the relevant paint supplier should be consulted. As a general rule, a low-zinc silicate primer is usable in all normal paint systems.

#### Shop primer

Туре	Color	Typical protection time	Remards
Low zinc	red, grey	6 months	

Other primer types are available subject to special agreement. Degree of blasting SA 2.5 as per ISO 8501-1.

#### Dimensions of shot blast/painted plate

Thickness: 5–102 (150)\* mm. Length: 2000–18000 mm. Width: (800)\* 1000–3400 mm.

\* Available to a limited range of steel grades and dimensions.

# INFORMATION MATERIAL AND TECHNICAL SUPPORT SERVICES

#### SSAB Shape

SSAB Shape is our value added services package. SSAB can offer semi-finished details and ready-made components for your products. For example:

- ready cut parts with oxy, plasma and laser
- roll bended products
- press bended profiles
- roll formed profiles
- weld preparationlaser welded sheets
- complete kits for assembly at site
- Complete kits for assembly at site

Products can be produced with your design and drawings of the customers or we can offer SSAB designed solutions. For more information contact your local SSAB sales person.

#### Technical data and brochures

Material data sheets, brochures and other information materials see www.ssab.com or contact help@ssab.com.

#### Knowledge Service Center

As an SSAB customer, we provide you with in-depth knowledge sharing services in the fields of:

- structural design support, including stability, buckling and FEM analysis
- welding and joining advice and training including WPS approval services for the most common third party classification companies
- forming simulations to secure safe forming without risk for cracks
- wear analysis and optimization
- production optimization analysis.





SSAB is a Nordic and US-based steel company. SSAB offers value added products and services developed in close cooperation with its customers to create a stronger, lighter and more sustainable world. SSAB has employees in over 50 countries. SSAB has production facilities in Sweden, Finland and the US. SSAB is listed on Nasdag Stockholm and has a secondary listing on Nasdaq Helsinki. www.ssab.com. Join us also on social media: Facebook, Instagram, LinkedIn, Twitter and YouTube.











**SSAB** S-613 80 Oxelösund Sweden

Telephone: +46 8 45 45 700

Email: offshore-marine-energy@ssab.com

