

Agenda

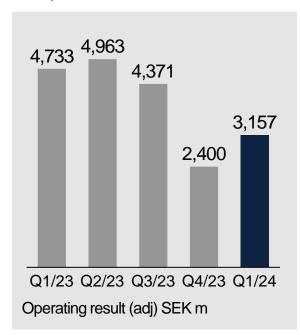
- Q1/24 in brief
- Financials
- Outlook and summary
- Q&A



1. Q1/24 in brief

Highlights in Q1 2024

Improvement vs Q4/23



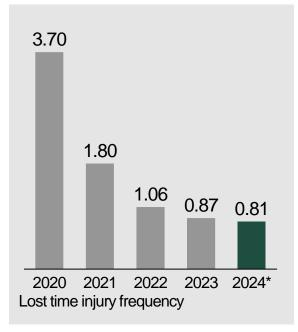
- Lower vs. Q1/23 due to lower US plate price (from high level)
- Q4/23 was impacted by planned maintenance cost

Leading the green transition




- Decision to transform Luleå to modern mini-mill
- Ramp up of SSAB Zero continues, 21,000 tonnes produced in Q1

Safer workplace



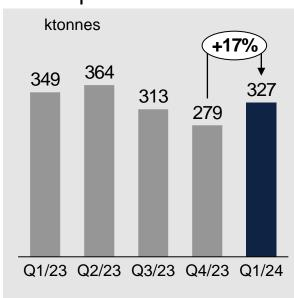
 LTIF and TRIF continues to decrease





SSAB Special Steels

Shipments



Seasonal recovery in Q1

Operating result



- Earnings on good level
- Planned maintenance in Oxelösund and Mobile in Q4/23
- Prices -2% vs. Q4/23

Additive Powder

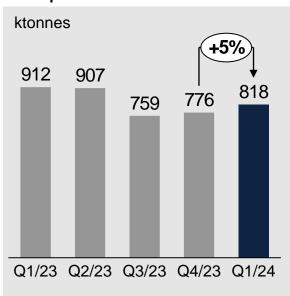


- Launch of the world's first emission-free steel powder for commercial deliveries
- Combines the properties of SSAB's high-strength steel with the light structural possibilities of 3D-printing



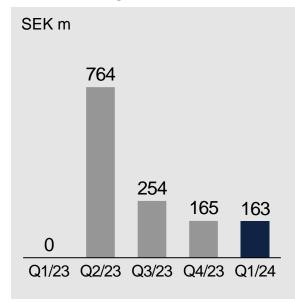
SSAB Europe

Shipments



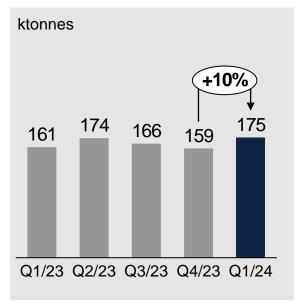
- Seasonal improvement vs Q4/23
- Finnish strikes reduced shipments by 100 ktonnes

Operating result



- Strikes in Finland had a negative effect of SEK 350m
- Prices +1% vs. Q4/23

Automotive AHSS

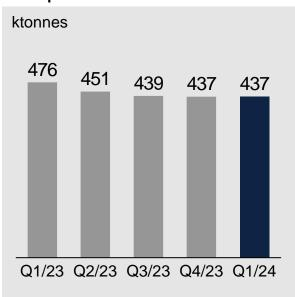


- High level of shipments in Q1
- Strong product offering
- Leading position in emission free steel supports business



SSAB Americas

Shipments



Cautious market without any meaningful restocking

Operating result



- Prices -3% vs Q4/23
- Prices have decreased from a high level

SSAB Zero



- Ramp-up continues
- 21,000 tonnes produced in Q1



Construction of EAF in Oxelösund continues

- Environmental permit in place
- Power allocation secured
- Permit for power lines approved in Jan 2024





Strong demand for emission-free steels

Automotive industry

Heavy vehicles and construction equipment

Construction and industrial equipment

Distribution partners and consumer products



A total of 55 partnerships


































Decision to transform Luleå to fossil-free steelmaking



- The total mini-mill investment is estimated to be EUR 4.5bn including contingencies. Will avoid replacement investments of around EUR 2bn that would otherwise be needed to sustain current system
- Flexible mix of fossil-free sponge iron and scrap as raw material
- Will reduce Sweden's CO₂ emissions by
 7% in addition to the 3% from the
 Oxelösund mill conversion



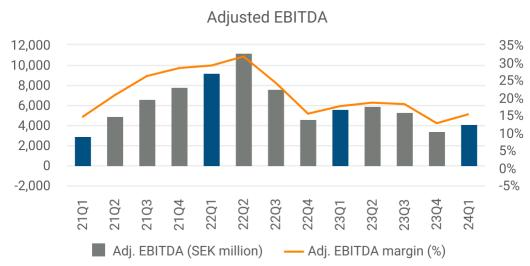
Efficient set-up – higher capacity for premium and Q&T

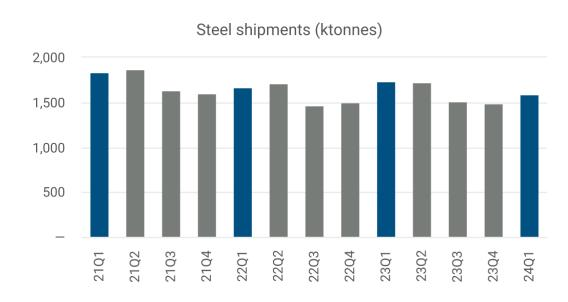


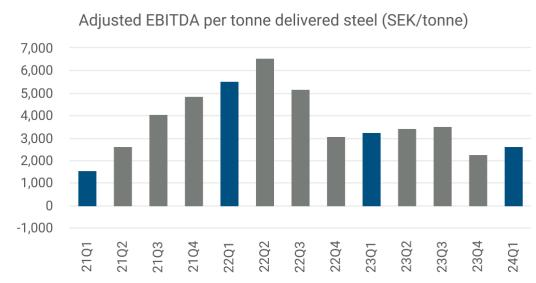
2. Financials

Improved shipments and result vs. Q4/23

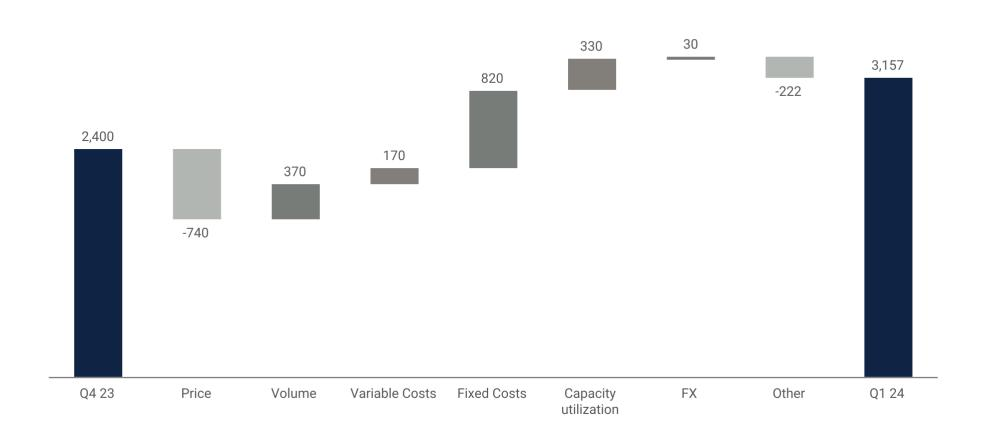








Change in adjusted operating result Q1/24 vs. Q4/23





Change in adjusted operating result Q1/24 vs. Q1/23





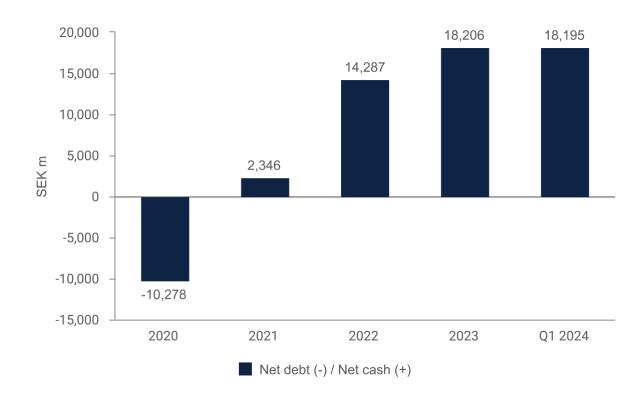
Lower result, somewhat higher capex vs Q1/23

SEK millions	2024	2023	2023
	Q1	Q1	Full-year
EBITDA	4,142	5,600	20,141
Change in working capital	-1,477	-1,618	4,836
Maintenance capex	-520	-367	-2,585
Other	-221	-480	-867
Operating cash flow	1,923	3,135	21,524
Financial items	118	104	437
Taxes	-1,036	-754	-3,879
Cash flow from current operations	1,005	2,485	18,082
Strategic capex, plants and machinery	-508	-296	-1,889
Acquisitions of shares and operations	_	-24	-52
Investments/contributions in affiliated companies and JVs	_	_	-20
Divestments of shares and operations	_	_	61
Cash flow before dividend	497	2,165	16,182
Dividend, Parent company's shareholders	_	_	-8,960
Dividend, non-controlling interest	-	-	-8
Purchases of own shares	-1,215	_	-1,292
Net cash flow	-717	2,165	5,922



Stable net cash position

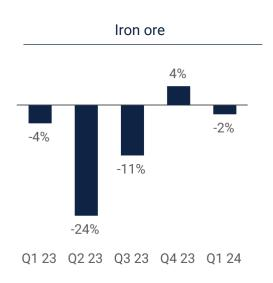
- Net cash of SEK 18.2 billion at the end of Q1/2024
- Net debt/equity ratio -25% (-22%)
- Dividend of SEK 5.00 per share proposed, would mean around SEK 5bn payout in Q2/24
- Share buy back completed in Q1/2024 (total of SEK 2.5bn)

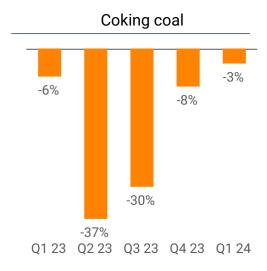




Raw material

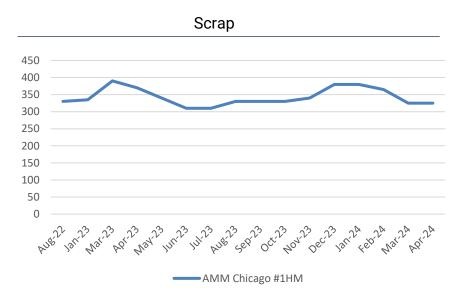
SSAB's purchase price, year over year changes





In Q2/24, the cost of raw materials is expected to be somewhat lower than prior quarter

Market prices (USD/tonne)



- Scrap price decreased during Q1 Purchase prices of scrap affect the result after a lag of around one month



Expected maintenance costs

- SSAB's total maintenance costs for 2024 are expected to be SEK 1,555 (1,480) million, unchanged to previous forecast
- Most maintenance to be carried out in Q3

SEK millions	2024	2024	2024	2024	2024
	Q1	Q2	Q3	Q4	Full-year
SSAB Special Steels	_	_	100	330	430
SSAB Europe	_	_	375	225	600
SSAB Americas	_	_	450	75	525
Total	_	_	925	630	1,555

Note: The estimates shown in table includes direct maintenance cost and cost of lower capacity utilization (under absorption) but excludes lost margins.



3. Outlook and summary

SSAB's outlook for main customer segments Q2/2024

Segment	Demand	Comments Strong Neutral Weak
Heavy Transport	0	 Heavy trucks in Europe slowing down from high level Good activity railcars and shipbuilding in the US
Automotive		 Structurally growing AHSS market Generally good market, with a somewhat uncertain outlook
Construction Machinery	•	 Weaker demand in Europe, China stabilizing on low level More stable demand in North America
Material Handling		- Stable demand in mining
Energy		- Good demand for wind power and other renewables
Construction		- Weak Nordic market
Service Centers		 Cautious approach both in Europe and the US Inventory levels normal or on the lower side



SSAB's outlook for Q2/2024

 Underlying demand estimated to be fairly stable in Q2/24 vs Q1/24 in SSAB's main markets

Volume and pricing outlook					
Q2/24 vs. Q1/24	Shipments	Realized prices			
SSAB Special Steels	Higher	Somewhat lower			
SSAB Europe	Higher	Stable			
SSAB Americas	Somewhat higher	Somewhat lower			

Definitions: Significantly lower (>10%), Lower (5-10%), Somewhat lower (0-5%), Stable (~0%), Somewhat higher (0-5%), Higher (5-10%), Significantly higher (>10%)



Summary

- Good level of earnings in SSAB Special Steels
- High level of Automotive AHSS shipments
- Leading the green transition
 - Oxelösund transformation on-going
 - Decision to build mini-mill in Luleå
 - Strong demand for SSAB Zero





4.

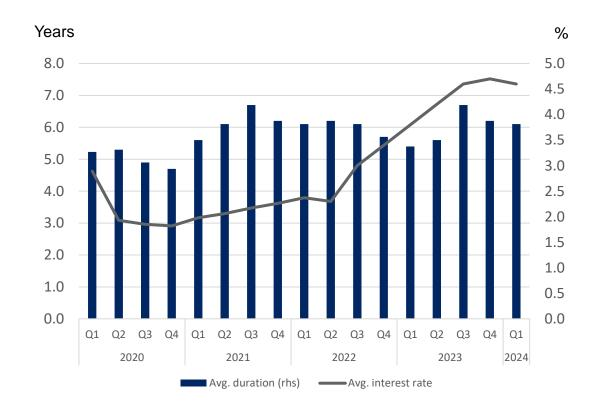
Questions and Answers

Appendix



Debt portfolio duration and interest rate

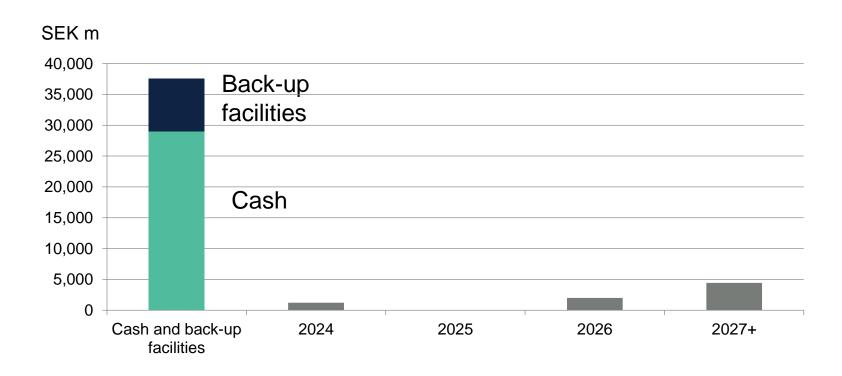
- Duration of the loan portfolio was 6.1 (5.4) years
- Averaged fixed interest term was 1.2 (0.8) years
- Average interest rate was 4.6% (3.8%)





Maturity profile

 Liquid assets and committed credit lines at SEK 37.5bn at the end of Q1





#